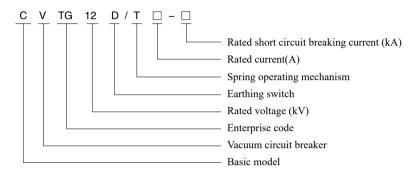


CVTG-12D Indoor High Voltage Three-Position Vacuum Cricuit Breaker

1 Overview

CVTG-12D indoor high voltage three-position vacuum circuit breaker (hereinafter referred to as circuit breaker) is used in indoor places with three-phase AC 50Hz and rated voltage 12kV. The product features with excellent electrical and mechanical properties, reliable and stable mechanism, and long life. With strong environmental adaptability and good insulation reliability, it is used as the protection and control of the electrical factities in the industrial mining, enterprises, power plants, and substations, suitable for various loads of different nature, frequent operation, and multiple ON/OFF operations of short circuit current. The product has a complete mechanical and electrical interlock device and features with high operating stability and reliability, suitable for miniature fixed cabinet, ring main unit or box-type substation.

2 Type Designation



3 Product Parameters

3.1 Main technical parameters

Table 1

			14010 1		
Name		Unit	Paramater		
Rated voltage		kV	12		
Rated lightning impulse withstand voltage (peak)		kV	Gap 85, between the phases and to earth 75		
Rated power frequency withstand voltage (1min)		kV	Gap 48, between the phases and to earth 42		
Secondary circuit power frequency withstand voltage (1min)		kV	2		
Rated frequency		Hz	50		
Rated current		A	630、1250		
Rated short circuit breaking current		kA	20、25、31.5		
Rated short time withstand current		kA	20、25、31.5		
Rated peak withstand current		kA	50、63、80		
Rated short circuit closing current (peak)		kA	50、63、80		
Rated operation sequence			O-0.3s-CO-180s-CO		
Rated short circuit duration time		s	4		
Rated single/back-to-back capacitor bank breaking current		A	630/400		
Rated capacitor bank ON		kA	12.2 (frequency not greater than 1000Hz)		
Mechanical life	Circuit breker	次	10000		
	Switch disconnector, earthing switch		3000		



CVTG-12D Indoor High Voltage Three-Position Vacuum Cricuit Breaker

Table 1, continued

Name	Unit	Paramater
Rated number of short circuit current breaks		30
Accumulate thickness of allowable wears of moving and stationary contacts		3
* Rated closing and opening operating voltage		C220/110、 DC220/110
* Contact opening distance, overtravel		Distance 9±1 Overtravel
Rated operating voltage: ON/OFF time		ON 30~70 OFF 20~50
Contact closing bounce time		≤2
Three-phase ON/OFF synchronization		≤2
* Average opening speed (contact steel 6mm)		1.19±0.2
* Average closing speed		0.89±0.3
Main circuit resistance	μQ	≤130
Closing contact contact pressure		20kA、25kA:2400±150 31.5kA:3200±200 40kA:4500±300

Note: "*" indicates that there will be differences between different types of configurations, please refer to the factory report.

4 Working Environment Conditions

- Ambient temperature: Max. temperature is +40°C, and Min. temperature is -15°C (-30°C is allowed during storage and transportation).
- Ambient humidity: Daily mean relative humidity $\leq 95\%$, monthly mean relative humidity $\leq 90\%$; daily 4.2 mean vapor pressure $\leq 2.2*10^{-3}$ MPa, monthly mean vapor pressure $\leq 1.8*10^{-3}$ MPa;
- Altitude: not greater than 1000m; 4.3
- The seismic intensity does not exceed 8 degrees;
- There is no water drops, no flammable materials and explosion hazard, no chemical corrosion gas and no severe vibration at the installation site.

Note: When the working environment conditions are different from the above application environment, please contact the manufacturer.

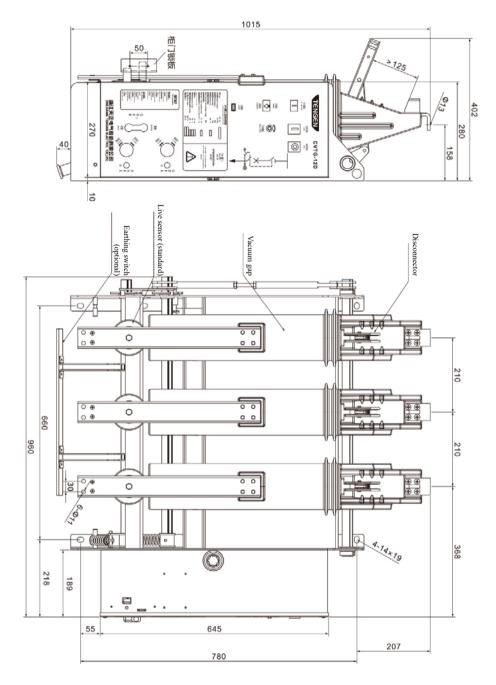
5 Product Features

- Small size, high integration: With frame structure, it is a high-performance miniaturized high-voltage electrical product integrating with switch disconnector, vacuum circuit breaker, earthing switch, sensor, interlock mechanism, and operating mechanism.
- Humanized, five-proof interlock: The circuit breaker provides a perfect anti-misoperation function to effectively prevent misoperation and ensure the safety of personnel.
- Safe and excellent solid sealing pole: High reliability, stable insulation performance, solid structure, miniaturization, maintenance-free, environmental protection, and high mechanical performance.



CVTG-12D Indoor High Voltage Three-Position Vacuum Cricuit Breaker

6 Structure Design and Outline Dimensions

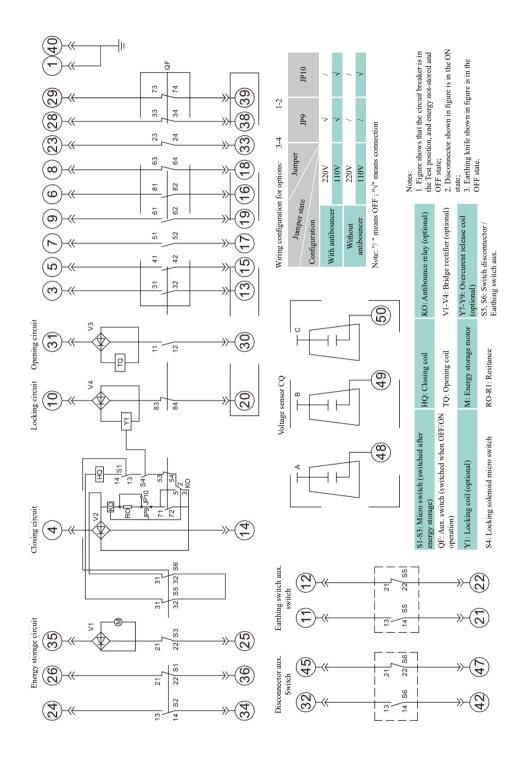


Rated current (A)	630	1250	
Rated short circuit breaking current (kA)	20、25、31.5	20、25、31.5	
Phase spacing (mm)	210±1.5		



CVTG-12D Indoor High Voltage Three-Position Vacuum Cricuit Breaker

7 Secondary Plan Schematic Diagram





CVTG-12D Indoor High Voltage Three-Position Vacuum Cricuit Breaker

8 Order Technical Confirmation Table

CVTG-12D indoor high voltage three-position vacuum cricuit breaker order technical confirmation table

Please confirm your requirements according to the items listed in table below:

Product structure	□Insulating cylinder type (standard) □Solid sealing pole type		
Order Qty. (unit)			
Rated current (A)	□630 □1250		
Rated short circuit breaking current (kA)	□20 □25 □31.5		
Installation method	□Normal installation and left operation □Inverted installation and left operation		
Earthing switch	□Without earthing switch □With earthing switch		
Voltage sensor	□With sensor (standard) □Without sensor		
Operating voltage (V)	OFF, ON: □AC220 □DC220 □Others Storage energy: □AC220 □DC220 □Others		
Antibrounce devcie	□No antibrounce (standard) □With antibounce		
Closing lock devcie	□No lock (standard) □With lock, voltageV Note: Locking handle, electric closing		
Secondary wiring plan	□Tengen standard plan (see catalog) □Non-stanard plan (with attached figure, confirmed)		
Standard accessories	One operating handle, one energy storage handle, and one door interlock		
Other special requirements	Ordering unit (seal) Signature: Confirm date: Tel:		

Note: If no option is selected, the product is manufactured according to the standard Tengen requirements by default!